

# PCD3.W200

Analog input module, 8 channel, 10 bit, 0 ... 10 V



# **Description**

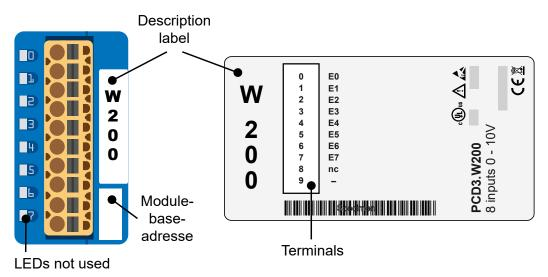
With its short conversion time of  $<50~\mu s$ , this module is universally suitable for recording analogue signals.

Technical specifications			
Number of inputs (channels)	8		
Signal range	0 à 10 V		
Resolution (representation)	10 bit (0 1023)		
Resolution per bit	9.775 mV per bit		
Galvanic separation	no		
Measuring principle	non-differential, single-ended		
Input resistance	200 kΩ / 0.15 %		
Accuracy (of measured value)	± 3 LSB		
Repeating accuracy (under same conditions)	within 1 LSB		
Temperature error (0 +55 °C)	± 0.3 % (± 3 LSB)		
Conversion time A/D	≤ 50 µs		
Overvoltage protection	± 50 VDC		
Burst protection (IEC1000-4-4)	± 1 kV, Leitungen nicht abgeschirmt ± 2 kV, Leitungen abgeschirmt		
Time constant of input filter	typisch 5 ms		
Internal current consumption (from +5 V bus)	8 mA		
Internal current consumption (from V+ bus)	5 mA		
External current consumption	0 mA		
Terminals	Pluggable 10-pole spring terminal block for Ø up to 2.5 mm², plug type A (4 405 4954 0)		

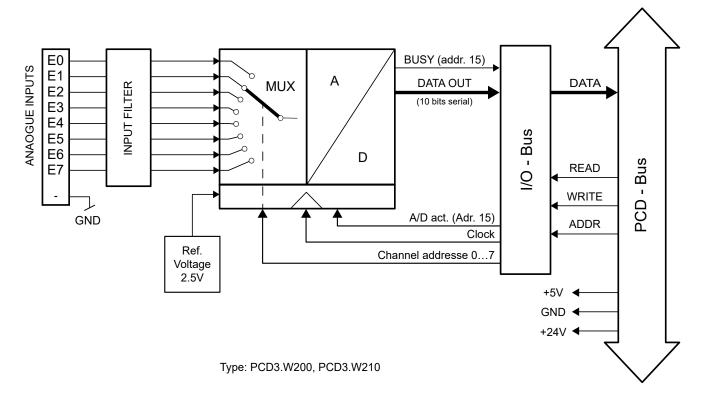


PCD3.W200

# **Indicators and connections**



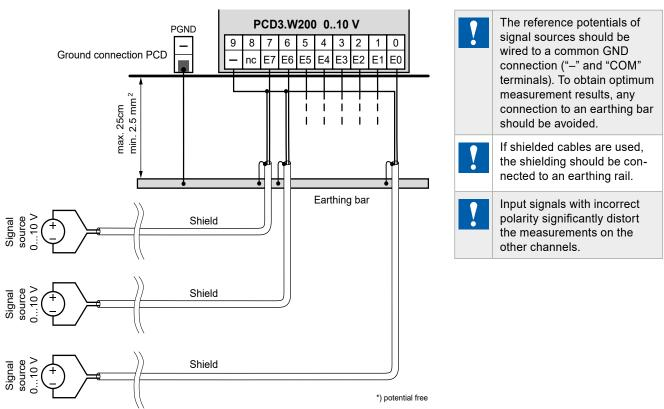
## **Block diagram**



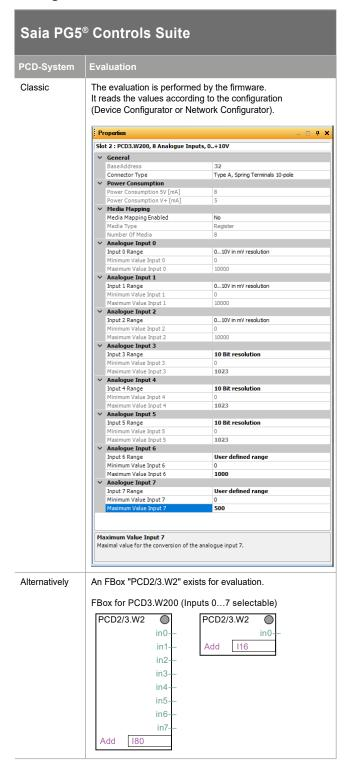
## Connection concept for voltage inputs

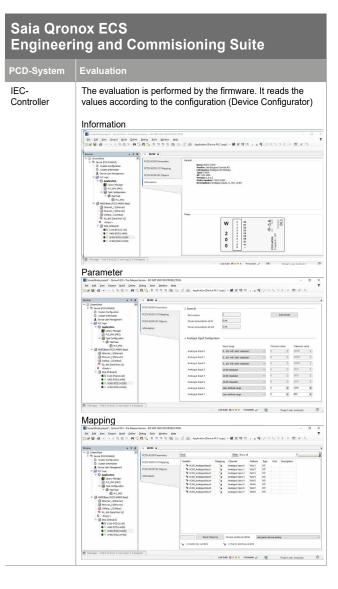
The voltage input signals are connected directly to the 10-pole terminal block (E0 ... E7 and COM). To minimize the amount of interference coupled into the module via the transmission lines, connection should be made according to the principle explained below.

#### Connection for 0 ... 10 V



## Configuration







Watchdog: This module can interact with the watchdog, if it is used on base address 240.

For details, please refer to the manual "27-600\_I/O-modules for PCD1 / PCD2 series and for PCD3" in chapter "A4 Hardware Watchdog", which describes the correct use of the watchdog

together with PCD components.

Watchdog: This does not apply when used in PCD3.M6893.



I/O modules and I/O terminal blocks may only be plugged in and removed when the Saia PCD® and the external +24 V are disconnected from the power supply.



Further information can be found in the document: "27-600 ENG Manual I/O-Modules for PCD1 / PCD2 and PCD3"



#### **ATTENTION**

These devices must only be installed by a professional electrician, otherwise there is the risk of fire or the risk of an electric shock.



#### **WARNING**

Product is not intended to be used in safety critical applications, using it in safety critical applications is unsafe.



### **WARNING - Safety**

The unit is not suitable for the explosion-proof areas and the areas of use excluded in EN61010 Part 1.



# **WARNING - Safety**

Check compliance with nominal voltage before commissioning the device (see type label).

Check that connection cables are free from damage and that, when wiring up the device, they are not connected to voltage.

Do not use a damaged device!



#### NOTE

In order to avoid moisture in the device due to condensate build-up, acclimatise the device at room temperature for about half an hour before connecting.



#### **CLEANING**

The device can be cleaned in dead state with a dry cloth or cloth soaked in soap solution. Do not use caustic or solvent-containing substances for cleaning.



## **MAINTENANCE**

These devices are maintenance-free.

If damaged, no repairs should be undertaken by the user.



#### **GUARANTEE**

Opening the module invalidates the guarantee.

Observe this instructions (data sheet) and keep them in a safe place.

Pass on the instructions (data sheet) to any future user.



WEEE Directive 2012/19/EC Waste Electrical and Electronic Equipment directive

The product should not be disposed of with other household waste. Check for the nearest authorized collection centers or authorized recyclers. The correct disposal of end-of-life equipment will help prevent potential negative consequences for the environment and human health.



EAC Mark of Conformity for Machinery Exports to Russia, Kazakhstan or Belarus.





PCD3.W200

4 405 4954 0

Ordering information				
Туре	Short description	Description	Weight	
PCD3.W200	8 analogue inputs 010 V, 10 bit	Analogue input module, 8 inputs (channels), resolution 10 bit, signal range 010 V, (the channels themselves not separated), connection with pluggable spring terminals, plug-in type A (4 405 4954 0) included	80 g	

Ordering information equipment				
Туре	Short description	Description	Weight	
4 405 4954 0	Plug-in, type A	Plug-in I/O spring terminal block, 10-pole up to 2.5 mm², labelled 0 9	15 g	

Bahnhofstrasse 18 | 3280 Murten, Switzerland T +41 26 580 30 00 | F +41 26 580 34 99 www.saia-pcd.com

support@saia-pcd.com | www.sbc-support.com

