

PCD7.T161 and PCD7.T162

Generality

The RS-485 Standard requests that the bus must be terminated.

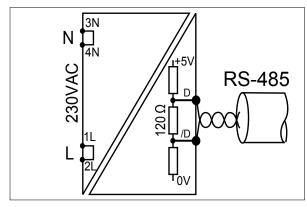
The end resistor is fixed at 120 Ω , which is the same as the default value of the PCD7.T160. An electrically isolated supply provides bias voltage at the necessary off-load potential for signal lines D and /D.



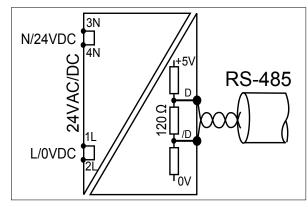
Technical data

- ▶ 17.5 mm case (same as ALD)
- ▶ 230 VAC +15 % /-20 % for PDC7.T161
- ► 24 VAC/DC -15 %/+15 % for PDC7.T162
- ▶ Power consumption of 0,4 W
- ► Isolated supply
- ightharpoonup Fixed end resistor of 120 Ω
- ▶ Power-on LED

Wiring diagram



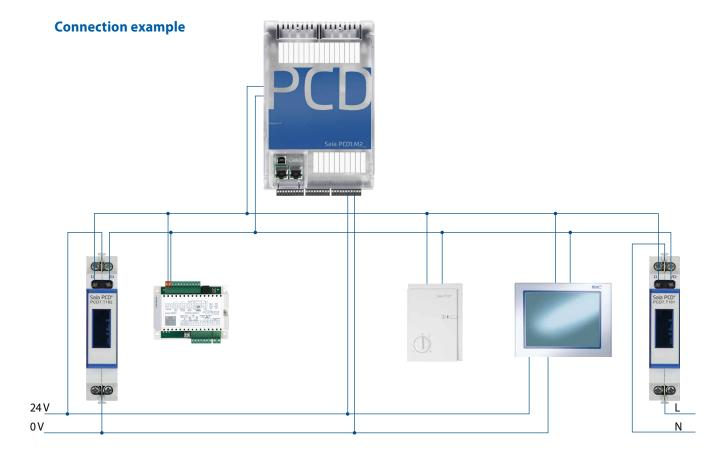
PCD7.T161 230 VAC 50 Hz



PCD7.T162 24 VAC/DC 50 Hz

Characteristics:

	PCD7.T161	PCD7.T162	Remarks
Power Supply	230 VAC	24 VAC/DC	
Case	17.5 × 85 × 64 mm	17.5 × 85 × 64 mm	PCD7.T161 and PCD7.T162 are in accordance with the standard of electric cabinet
End resistor	Fixe 120 Ω	Fixe 120 Ω	
Indication	LED for 230 VAC	LED for 24 VAC/DC	



More details about the connection of RS-485 bus can be read in documents PP26-215, 26-739 and 26-740.

Guarantee

PCD7.T161 and PCD7.T162 are guaranteed for a period of 24 months from the production date.

Ordering information

Туре	Description	Weight
PCD7.T161	Termination box, RS-485 line, electrically isolated, 230 VAC	80 g
PCD7.T162	Termination box, RS-485 line, electrically isolated, 24 VAC/DC	80 g

Saia-Burgess Controls AG

Bahnhofstrasse 18 | 3280 Murten, Schweiz T +41 26 680 30 00 | F +41 26 580 34 99 www.saia-pcd.com

$support@saia-pcd.com \mid www.sbc-support.com$